M Series



M Series Spreader Specifications

MODEL	M1480	M1670	M1600HD	M1780HD
CAPACITIES				
Struck Capacity	480 ft ³	670 ft ³	600 ft ³	780 ft ³
Heaped Capacity	710 ft ³	930 ft ³	1000 ft ³	1150 ft ³
DIMENSIONS				
Overall Height	130"	130"	140"	140"
Overall Length	380"	380"	375"	375"
Overall Width*	120"	120"	138"	138"
Inside Body Height	50"	65"	50"	65"
Inside Body Length	240"	240"	240"	240"
Inside Body Width	60"	60"	78"	78"
Loading Height	100"	115"	111"	126"
SPECIFICATIONS				
PTO Speed	1000 RPM			
Beater Speed	405 RPM			
Recommended Tractor HP	175-225 HP	175-250 HP	175-250 HP	225-350 HP
Floor Thickness	1/4"			
Side Wall Thickness	3/16"			
Standard Tires	445/65 R22.5 Radial			
Recommended Tires	700/40 22.5 BIAS	800/45 26.5 BIAS	800/45 26.5 BIAS	800/45 26.5 BIAS
Standard Wheel Assembly	Dual Sprung Axles	Dual Sprung Axles	Tandem Walking Beam	Tandem Walking Beam

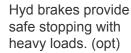
^{*}With standard tires. Call SAC for widths with flotation tires.

710-1150 Ft³ Capacity SIOUX AUTOMATION CENTER M Series Spreaders

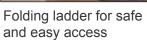
877 1st Ave NW | Sioux Center, IA 51250 | 866.722.1488 SIOUXAUTOMATION.COM

High Performance/High Capacity Spreaders





and easy access

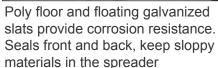




warranty



reversible and reinforced to handle tough materials.



Spring Suspension Tongue - smother ride loaded/unloaded

- evens weight transfer at higher speeds

- adjustable for tongue height



Compost canopy converts machine to a compost/fine material spreader. (opt)



Scale systems are available for rate control & reporting. (opt)